

# Main catalogue 2014 / 2015 Innovative Tools Universal Accessories

# wolfcraft - innovative impulses for do-it-yourself enthusiasts and professional tradespeople

Wolfcraft has been recognized as a pioneer for innovative tools and power tool accessories for demanding home improvement experts and craftsmen since 1949. As a results-oriented trade partner, we are well aware of the needs and interests of you and your customers, which we have been translating into competitive market solutions for over 60 years.

## Our aims help you to get ahead!

**B** ack then, it all began with Robert Wolff and his passion for quality craftsmanship and his ambition to always make good things a little bit better. This attitude has always been the motor of success for our family-run business and remains so to this very day. Each of our 450 employees at our production sites in Germany and Slovakia has internalized this commitment to quality. There we produce and assemble products with high-precision industrial machinery in perfectly coordinated teams, while applying our experience, specialized skills and quality craftsmanship to everything that we do. Together we meet and uphold the solid reputation of wolfcraft quality and punctuality in order processing - every single day.

## Our capacity to innovate means keeping the future in focus for you

We know from experience: Innovation doesn't happen on its own. It requires consistent, steady effort combined with a keen sense for future developments. We concentrate on securing our mutual success by listening carefully to our customers and paying close attention to the market. This ensures that our goals remain in constant focus to maintain a leading edge in a global market to provide answers before the questions are even asked: Answers in the form of tools and power tool accessories that are a touch more productive, ergonomic, practical, precise and safer today than they were yesterday.

Welcome to wolfcraft



Headquater and location of wolfcraft's worldwide distribution, Kempenich, Germany

# Index Product groups

Productgroup	Page	Productgroup	Page
1 Machine tables		<b>04</b> Abrasives	154
<b>01</b> Roller stands / Workstands	6	<b>05</b> Brushes	204
<b>04</b> Machine tables	8	<b>06</b> Saw blades	214
<b>06</b> Guiding systems	12	07 Rasps / Countersinks	223
<b>96</b> Accessories	14	08 Drill chucks	231
2 Clamping tables and Workbench	es	<b>09</b> Router bits	236
<b>01</b> Clamping tables	16	10 Mixers	245
03 Workshop System	19	11 Attachments	249
3 Transport systems		12 Drills / Chisels	258
01 Hand Trucks	41	13 Stapler / Staples	285
	• • •	14 Cutting/ roughing discs	294
4 Clamping tools		15 Health and safety	305
01 One-hand clamps	47	16 Accessories for vibration saws	317
<b>03</b> Screw clamps	50	7 Hand tools	
<b>04</b> Spring clamps plastic	52	<b>01</b> Cutting tools	322
<b>05</b> Ratchet clamps	56	02 Measuring tools	336
<b>06</b> Belt clamps	58	-	330
<b>07</b> Frame clamps	61	8 Project themes	
08 Hook and loop strips	62	<b>01</b> Laying laminate and vinyl	337
<b>09</b> Tensioning rubber bands	64	<b>02</b> Processing plasterboards	344
10 Corner clamps	65	<b>03</b> Firewood	353
11 Special clamping tools	66	<b>04</b> Processing elastic sealants	357
5 Wood joints		<b>05</b> Wooden deck construction	360
<b>01</b> Dowel connections	68	<b>06</b> Laying tiles	367
<b>03</b> Biscuit joints	73	<b>07</b> Door and door frame fitting	374
<b>04</b> Screw joints	75		
<b>05</b> Wooden parts	76		
98 Miscellaneous	77		
6 Power Tool Accessories			
	70		
01 Jigsaw blades	78		
02 Hole saws / Annular bits	107		
03 Bits/Handscrewdrivers/Holders/Adap	oters 135		



## MACHINE TABLES

## 1.1 Roller stands / Workstands

The wolfcraft support trestle is the ideal aid for any interior work!

## 1 workstand - work support









foldable supports for fixing long parts, ideal for cutting jobs or as storage



- 3 adjustable soft clamps to protect the workpiece
- adjustable stops on the side prevent the workpiece from slipping away
- foldable supports for fixing long parts, ideal for cutting jobs or as storage
- can be folded for space-saving storage
- version: completely assembled
- working height 735 mm
- resting width: 620 mm
- · packaging: sleeve

article no.	EAN	description	max. loading	weight
	4006885			
6905000	690509	1 workstand - work support	100 kg	3.385 kg

## 1.1 Roller stands / Workstands





the stable support is used for extending the bearing surface of a work table and for supporting long work pieces



the ball support allows the work piece to be fed in easily and moved in all directions, e.g. for milling

- can be used with all standard machine tables and workbenches
- for putting down and rolling off long boards, planks and slabs
- · with a continuous height adjustment
- the stable support is used for extending the bearing surface of a work table and for supporting long work pieces
- the bearing-mounted supporting roller allows the materials to be fed easily in the processing direction
- the ball support allows the work piece to be fed in easily and moved in all directions, e.g. for milling
- can be folded for space-saving storage
- · resting width: 300 mm
- packaging: sleeve
- complementary products: 6177000, 6182000, 6900000, 6906000

	article no.	EAN	description	working height	max. loading	weight
		4006885				
Ī	6102300	610231	1 multi-function support stand & roller trestle	630 - 1,000 mm	50 kg	5.6 kg

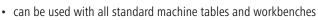






the bearing-mounted supporting roller allows the materials to be fed easily in the processing direction

#### The practical extension for sawing tables and workbenches



- with a continuous height adjustment
- the bearing-mounted supporting roller allows the materials to be fed easily in the processing direction
- can be folded for space-saving storage
- version: completely assembled, welded
- · resting width: 300 mm
- packaging: sleeve
- complementary products: 6177000, 6182000, 6900000, 6906000

article no.	EAN 4006885	description	working height	max. loading	weight
6119973	611993	1 roller trestle	640 - 1,000 mm	60 kg	3.9 kg



## 1.4 Machine tables

#### **MASTER cut 2000**

#### Precision saw table and work station

#### One sawing table - five fields of application

Whether small or big boards - the master cut 2000 is ideal for precisely cutting any work piece to size. It combines a circular saw bench, guided circular saw, milling table, jigsaw table in one device. Thanks to its big work surface and the foldable legs it is also a big and mobile work station.

#### Advantages:

- multifunctional for all your projects; usable as table saw, hand-held circular saw, jigsaw, table, router table, work station
- precise cuts thanks to high quality guides and the guide bar
- mobile versatile use and space-saving storage

• robust and stable thanks to a sturdy base frame and a height-adjustable foot

 compatible for almost all types of hand-held circular saws, routers and jigsaws

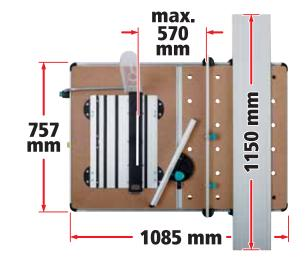
#### **Including:**

- table with MDF working plate, foldable legs, machine plate
- switch clamp
- push stick
- safety shield
- · safety switch
- 4 plastic jaws for securing the workpiece horizontally
- 2 quick clamps
- 3 split inserts for table saw, guided saw on guide bar and router / jigsaw
- guide rail 115 cm
- 2 insert rings 15 and 25 mm for routers
- angle stop
- parallel stop
- angle stop for guide rail

#### Technical data

- for circular hand saws with riving knife, up to a maximum cutting depth of 70 mm, saw blade diameter: 200 mm; machine plate dimensions: see pictogram
- for routers with max. 230 V, max. 1800 W, maximum machine plate diameter: 170 mm; maximum machine plate height: 20 mm; for maximum router diameters of 27 mm
- dimensions mounted: 1185 x 757 x 863 mm
- dimensions folded: 1085 x 757 x 213 mm
- bench top: 1035 x 695 mm
- working height: 863 mm
- drill hole diameter 20 mm
- max. height of the work piece: 60 mm for the table saw and guide bar
- max. cutting width with parallel guide: table saw 570 mm
- max. cutting length: guide bar 740 mm
- TUVdotCOM ID: 0000033448
- max. loading: 120 kg
- weight: 24 kg
- packaging: box
- separate accessories: 3456000, 3457000, 6102300, 6119973, 6901000





# One sawing table - five fields of application



#### Circular saw bench

- perfect for cutting small and light work pieces to size that can be pushed over the table
- precise parallel cuts thanks to the free-of-play parallel guide
- mitre cuts between 0 and 65° thanks to the precise angular guide



#### Jigsaw table

- ideal for curved cuts
- unobstructed view at the marked line
- easy guidance of the work piece by hand



#### Milling table

 Accessory - parallel milling guide (art. no. 6901000) turns the MASTER cut 2000 into a real router table

#### Warning

Use of the router table is only allowed in combination with the parallel milling guide (Art. 6901000)!



#### Guided circular saw

- with wolfcraft guide bar and clamping jaws
- ideal for sawing big panels and boards thanks to the 80 cm long aluminium rail
- stop slide for precise repetitive cuts can be set to any angle between 0 - 70°
- the circular saw and the machine plate can be removed in virtually no time and used on the guide bar



#### Mobile work station

- the big work surface made of impact resistant MDF comes up with many clamping possibilities
- robust and stable: stable base frame with a load-bearing capacity of up to 120 kg, height-adjustable foot
- versatile use and space-saving storage
- easy transport thanks to the light aluminium construction
- foldable legs for ergonomic work on the ground



article no.	EAN 4006885	description	for
6900000	690004	1 MASTER cut 2000 - Precision saw table and work station	EU ex. GB, IRL, DK, CH

## 1.4 Machine tables

#### **MASTER cut 1500**

New universal work and machine table in accordance with the latest EU safety regulations. For precise, stationary use of circular saws, jigsaws and routers.

#### Advantages:

- · multifunctional for all projects
- can be used as a circular saw bench, jigsaw table, milling table in conjunction with milling guide No. 6901000 and work station
- high precision thanks to adjustable aluminium machine plate and easy machine mounting
- · supporting frame with crossmembers for max. stability, mobile and space-saving thanks to quick folding system
- · robust beechwood vice
- compatible with virtually all hand mounting of all commercially available circular hand saws, routers and jigsaws

#### **Including:**

- 1 angle stop
- 1 parallel stop
- 1 safety switch
- 1 push stick
- 1 switch clamp
- 1 safety shield
- 4 plastic jaws for securing the workpiece horizontally
- 2 insert rings 15 and 25 mm for routers





The mark of responsible forestr

#### Technical data:

• working height: 865 mm

•max. span /

with clamping jaws: 120 - 620 mm

• size of bench top: 780 x 500 mm

• MDF plate: 495 x 500 x 23 mm

• machine plate: 285 x 500 mm

• worktops made from MDF and die-cast aluminium
• dimensions mounted: 940 x 640 x 865 mm

• dimensions folded: 640 x 1145 x 195 mm

weight: 17 kgmax. loading: 200 kg



hand saws: with riving knife, up to a maximum cutting depth

of 70 mm, saw blade diameter: 200 mm; machine plate dimensions: see pictogram

Instructions: By using riving knife accessory Art. No. 6903000

(up to 160 mm) or Art. No. 6904000 (160 - 200 mm),

circular hand saws can also be used without

a riving knife.


for jigsaws: all

for routers: with max. 230 V, max. 1800 W, maximum machine

plate diameter: 170 mm; maximum machine plate height: 20 mm; for maximum router diameters

of 27 mm



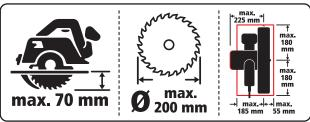


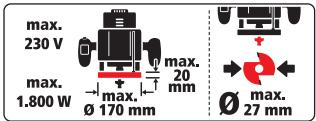
**MADE IN** 

# 4 in 1: circular saw bench, sawing table, milling table and workbench

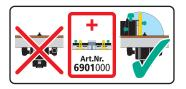












#### Warning: Use of the router table is only allowed in combination with the parallel milling guide (Art. 6901000)!





article no.	EAN-Code 4006885	description	for
6906000	690608	1 MASTER cut 1500 - Work and machine table	EU ex. GB, IRL, DK, CH

## 1.4 Machine tables







The ideal accessory for precision jigsaw work







Exact cutting thanks to a clear line of sight on the marked line and parallel

stop. Less ragged edges with clean cut edges on the topside of the workpiece, due to simpler cutting from the underside of the material.

- two steel clamps for secure fastening to any work table with a thickness of max. 60 mm
- bench top 320 x 300 mm
- · work top: galvanised
- for jigsaws: max. length of saw blade 100 mm
- including: 1 parallel stop
- · packaging: box

article no.	EAN	description	product dimensions
	4006885		
6197000	619708	1 jigsaw table	320 x 300 mm

## 1.6 Guiding systems







#### The versatile cutting device for your jigsaw!








Fix the workpiece in position with the onehand clamp and cut it quickly and accurately.

- for parquet, laminate, wall panels, ceiling panels
- clean cutting edges due to the rubber lip, no torn-off edges
- quick and easy jig saw installation
- easy fixing of the work piece
- perfect also for mitre/angle cuts of up to 50°, e.g. baseboards
- aluminium quide rail: 450 mm long
- · packaging: box

article no.	EAN	description	product dimensions
	4006885		
6915000	691506	1 PSD - cutting appliance for jigsaws	210 x 243 x 160 mm

## **MACHINE TABLES**

# 1.6 Guiding systems







# Universal and precise – the wolfcraft FKS 115 guide rail is the ideal accessory for circular saws








- machine: all commercially available circular saws up to a cutting depth of 66 mm and with a maximum base plate of 200 x 385 mm
- for precise, straight and long cuts also angular cuts
- for cutting or shortening kitchen worktops, doors etc.
- the rubber lip reduces the risk of getting skips, marks the cutting edge at the same time and thereby ensures precise cuts
- fast and comfortable assembly of the circular saw, needs adjusting once only
- the skid-proof bottom and 2 clamps supplied will safely position the tool
- can also be used without any problems in areas far away from the edge and for angular cuts
- including: 2 clamps
- · packaging: paperboard card
- separate accessories: 6911000

article no.	EAN	description	product dimensions
	4006885		
6910000	691001	1 FKS 115 - guide rail	1,150 x 45 x 220 mm







- allows the accurate processing of large work pieces
- simple and fast extension of FKS 115
- length of the guiding mechanism: 230 cm
- extension also with more than 2 rails possible
- only usable together with article No. 6910000!
- content:
  - 1 aluminium rail
  - 1 extension adaptor
- packaging: box
- suitable for 6910000

article no.	EAN	description	product dimensions
	4006885		
6911000	691100	1 extension set	1,150 x 10 x 220 mm

## 1.96 Accessories







- · for stationary use of power drills
- Euronorm collar ø 43 mm
- packaging: fixed on card
- suitable for 6906000

article no.	EAN	description
	4006885	
6152000	615205	1 drill clamp





The parallel milling guide turns the MASTER cut into a real router table.

- for workpieces up to 40 mm thickness
- for routers up to 27 mm diameter
- only usable together with article No. 6900000, 6906000!
- precisely adjustable guide for perfect results
- adjustable guide to be adapted to the router size
- safe locking of the parallel milling guide through turning knobs and without tools
- · connection for dust extraction
- tip: larger work pieces should be supported by a roller stand (e.g. Art. No. 6102300)

6904000

- packaging: box
- weight: 2.8 kg
- suitable for 6900000, 6906000

article no.	EAN 4006885	description
6901000	690103	1 parallel milling guide







- for the use of circular hand saws without a riving knife on the MASTER cut 1500
- · packaging: plastic bag on card
- suitable for 6906000

article no.	EAN	description	for
	4006885		
6903000	690301	1 riving knife	for circular saw blades up to max. Ø 160 mm
6904000	690400	1 riving knife	for circular saw blades Ø 160 - 200 mm



6903000



## 2.1 Clamping tables

Height-adjustable clamping and working table

## 1 MASTER 600 - clamping and working table



can be folded for space-saving storage







tabletop infinitely tiltable between 0 - 65° provides new areas of use



plastic jaws for securing the workpiece horizontally

The right working height for all uses! The height adjustment provides you with an ergonomic working position for all heights no matter whether seated or standing.

- · heightadjustment with lockable extension
- larger table area due to use of an extension plate
- tabletop infinitely tiltable between 0 - 65° provides new areas of use
- magnet in the MDF board for storing screws and nails
- · robust base frame which can be quickly folded away for space-saving storage
- · packaging: box
- complementary products: 6102300, 6119973
- separate accessories: 6171000, 6172000, 6174000, 6176000









#### **Technical data**

working height: 780 - 950 mm max. span / with clamping jaws: 115 / 435 mm bench top: 650 x 420 mm max. loading: 120 kg max. clamping angle:

clamping system: handles, spindle adjustment clamping jaws

adjustment aid: scale

MDF, tiltable 0 - 65° work top:

base frame: robust quick-folding system, integrated tool rack including: 4 plastic jaws for securing the workpiece horizontally

2 additional jaws for clamping round workpieces

1 extension plate

650 x 780 - 955 x 420 - 530 mm dimensions mounted:

dimensions folded: 650 x 1.065 x 210 mm

weight: 15.1 kg

article no.	EAN 4006885	description
6182000	618206	1 MASTER 600 - clamping and working table

# 2.1 Clamping tables

#### Universal clamping and working table

## 1 MASTER 200 - clamping and working table

















Robust universally useful clamping and working table; no workshop or household should be without one.

- 2 MDF jaws, the front jaw is adjusted using 2 handles
- robust base frame which can be quickly folded away for space-saving storage
- integrated tool rack
- packaging: box
- complementary products: 6102300, 6119973
- separate accessories: 6171000, 6172000, 6174000, 6176000



#### **Technical data**





working height: 800 mm
max. span / with clamping jaws: 145 / 365 mm
bench top: 645 x 300 mm
max. loading: 180 kg
max. clamping angle: 14°

clamping system: handles, spindle adjustment clamping jaws

adjustment aid: scale work top: MDF

base frame: robust quick-folding system, integrated tool rack including: 4 plastic jaws for securing the workpiece horizontally

dimensions mounted: 645 x 800 x 300 - 450 mm dimensions folded: 645 x 1.205 x 200 mm


weight: 11.9 kg

article no.	EAN	description
	4006885	
6177000	617704	1 MASTER 200 - clamping and working table

# 2.1 Clamping tables

## **Accessories**







- protect the workpiece against damages
- with V groove for clamping round material
- packaging: plastic bag on card
- suitable for 6177000, 6182000, 6906000

article no.	EAN	description
	4006885	
6171000	617100	2 vice jaws







- for all worktops with 20 mm bore
- plastic jaws for securing the workpiece horizontally
- packaging: plastic bag on card
- suitable for 6177000, 6182000

article no.	EAN	description
	4006885	
6172000	617209	4 clamping jaws







- packaging: plastic bag on card
- suitable for 6177000, 6182000, 6906000

article no.	EAN	description
	4006885	
6174000	617407	4 plastic vice jaws







- for all worktops with 20 mm bore
- packaging: plastic bag on card
- suitable for 6177000, 6182000, 6906000

article no.	EAN	description
	4006885	
6176000	617605	2 quick clamps



# 2.3 A Workshop Just the Way You Want It

"Do you finally want to get your workshop straightened out? Do you want a workshop area where you feel comfortable? And on top of that, do you want a workshop in which you can work ergonomically and practically? The wolfcraft workshop offers all of the above!"



#### **Product advantages:**

#### **STABILITY**

- 30 mm thick beech worktop
- 2 mm thick steel elements
- 600 kg load capacity
- Solid plastic
- Wall attachment set
- Smooth running drawers suitable for 25 kg of load

#### **ORDER**

- Cabinet drawers with up to 3 shelves
- Different drawer sizes
- Drawers can be sub-divided
- Drawer removal system

#### **INDIVIDUALITY**

- More than 100 individual combinations possible
- Can be expanded at any time
- Free selection of feet



#### TRANSPORT & SELF ASSEMBLY

- Quick change system for stationary devices
- Easy transport, no bulky package, few screws
- Quick assembly system through pre-assembled nuts











# **The Order System**

**Standard drawers**For e.g. drill boxes and screws



**Low drawers** For e.g. spanners









#### **Quick Change System**

A flat work surface and an integrated bench vice or drill stand are not mutually exclusive!

- Secure and stable attachment of stationary devices such as e.g. bench vice or drill stand
- Can be removed quickly thanks to the quick change system for maximum work space

**High drawers**For correct storage of machines



Cabinet drawers



# 2.3 Workshop System

# **Workbench components**



- material: beech
- · packaging: box







	article no.	EAN	description	product dimensions
		4006885		
Ì	6043000	604308	1 workplate beech S	650 x 650 x 30 mm





- material: beech
- packaging: box







article no.	EAN	description	product dimensions
	4006885		
6044000	604407	1 workplate beech M	1,130 x 650 x 30 mm



- material: beech
- · packaging: box







article no.	EAN	description	product dimensions
	4006885		
6045000	604506	1 workplate beech L	1,610 x 650 x 30 mm

# 2.3 Workshop System



 content:
 2 pairs of legs, made from strong 40 x 40 mm square tube
 4 standard feet, insertable
 1 set of angle brackets





• packaging: sleeve

	article no.	EAN	description
		4006885	
Ì	6782000	678200	1 set of legs



- for workbench table width 650 mm
- content: 4 struts S
- packaging: shrinkwrapped with inlay





article no.	EAN	description
	4006885	
6785000	678507	1 connector set S



- for workbench table width 1130 mm
- content:
- 4 struts M
- 2 centre struts, small
- 2 centre struts, large
- packaging: shrinkwrapped with inlay





article no.	EAN	description
	4006885	
6786000	678606	1 connector set M



- for workbench table width 1610 mm
- content:
  - 4 struts L
  - 4 centre struts, small
  - 4 centre struts, large
- packaging: shrinkwrapped with inlay





	article no.	EAN	description
		4006885	
ĺ	6787000	678705	1 connector set L

# 2.3 Workshop System






- working height 86 cm: 4 feet
- working height 93 cm: 8 feet
- working height 100 cm: 12 feet
- individual choice of workbench height through insertable feet
- · packaging: bulk







- height-adjustable for compensating floor irregularities up to 40 mm
- · packaging: with hang tag





MADE IN EUROPE

article no.	EAN	description
	4006885	
6068000	606807	1 foot height adjustable





- fo
- ve
- pa

or a mobile workbench ersion: with brake, steerable	10
ackaging: with hang tag	





# 2.3 Workshop System



• version: smooth-glide drawers, with quick-removal system





- material: made of highly impact resistant plastic
- max. loading 25 kg
- including: 4 drawer guides 2 aluminium faceplates with labelling field
- packaging: box
- separate accessories: 6071000

article no	. EAN	description	height
	4006885		
6779000	677906	2 drawers S	70 mm











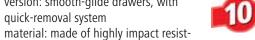


• for S drawers, Art. No. 6779000

article no.	EAN	description
	4006885	
6071000	607101	2 drawer dividers small



• version: smooth-glide drawers, with quick-removal system







- ant plastic with floor plate • max. loading 25 kg • including:
  - 2 drawer guides 1 aluminium faceplate with labelling field
- packaging: box
- separate accessories: 6072000

article no.	EAN	description	height
	4006885		
6780000	678002	1 drawer M	140 mm

# 2.3 Workshop System





- for M drawers, Art. No. 6780000
- packaging: shrinkwrapped with inlay
- suitable for 6780000







MADE IN

article no	EAN	description
	4006885	
6072000	607200	2 drawer dividers big



- version: smooth-glide drawers, with quick-removal system
- material: made of highly impact resistant plastic with floor plate
- max. loading 25 kg
- including:
  2 drawer guides
  1 aluminium faceplate with labelling field
- packaging: box

article no.	EAN	description	height
	4006885		
6781000	678101	1 drawer L	280 mm



content:1 cabinet door incl. lock2 shelves for cabinet compartment







article no.	EAN 4006885	description
6783000	678309	1 cabinet set

• packaging: shrinkwrapped with inlay

# 2.3 Workshop System

MADE IN EUROPE





- can be used as a side, back and partition wall
- for better appearance and as dust protection
- required for supporting shelves in cabinet compartments (3 sets)
- packaging: folding box

packaging, folding box			
	article no.	EAN	description
		4006885	
	6784000	678408	1 wall set







· packaging: bulk







article no.	EAN	description
	4006885	
6077000	607705	1 shelf



- for extending the workbench by 1 module
- content:
  1 pair of legs
  2 standard feet, insertable
- 1 extension plate with joinerpackaging: box







article no.	EAN	description
	4006885	
6788000	678804	1 extension set

# 2.3 Workshop System





- for additionally fastening the workbench to the wall
- for enhanced stability!
- packaging: plastic bag on card





article no.	EAN	description
	4006885	
6074000	607408	1 wall fixation set





• packaging: plastic bag on card





article no.	EAN	description
	4006885	
6075000	607507	1 workplate connector set





- adapter plate for mounting stationary devices such as drill stands, vices, etc.
- 10





- fast attachment and detachment via eccentric lever
- packaging: shrinkwrapped with inlay

article no.	EAN	description
	4006885	
6065000	606500	1 quick change adapter set

# 2.3 Workshop System

#### **Pre-assembled workbenches**

Workbench kits in different sizes and executions. Supplied as individual components with assembly instructions. Quick-assembly system: workbench panels are pre-drilled, nuts are pre-assembled and flush-mounted

- sturdy and professional workbench
- legs made from strong 40 x 40 mm square tube
- all steel parts made from steel up to 2 mm thick
- maximum table load 600 kg
- 30 mm table top made from beechwood, laminated
- smooth-glide drawers made from highly impact resistant plastic, maximum load 25 kg
- drawers can be removed at any time for quick transportation of tools to the job site.





- bench top 650 x 650 mm
- content:
  - 1 drawer M
  - 1 cabinet compartment





article no.	EAN	description	product dimensions
	4006885		
8051000	805101	1 Workbench 650 mm, No. 1	650 x 650 x 860 mm



- working height 860 mm
- bench top 650 x 650 mm
- content:
- 2 drawers S
- 1 cabinet compartment





article no.	EAN	description	product dimensions
	4006885		
8052000	805200	1 Workbench 650 mm. No. 2	650 x 650 x 860 mm



- working height 860 mm
- bench top 650 x 650 mm
- content:2 drawers M1 drawer L





article no.	EAN	description	product dimensions
	4006885		
8053000	805309	1 Workbench 650 mm, No. 3	650 x 650 x 860 mm



- working height 860 mm
- bench top 650 x 650 mm
- · content: 4 drawers M





article no.	EAN	description	product dimensions
	4006885		
8054000	805408	1 Workbench 650 mm, No. 4	650 x 650 x 860 mm



- · version: with seating
- working height 860 mm
- bench top 1.130 x 650 mm
- content: 2 drawers M 1 drawer L





article no.	EAN	description	product dimensions
	4006885		
8060000	806009	1 Workbench 1.130 mm, No. 1	1,130 x 650 x 860 mm



- working height 860 mm
- bench top 1.130 x 650 mm
- content:
- 2 drawers M 2 support bases





article no.	EAN	description	product dimensions
	4006885		
8061000	806108	1 Workbench 1.130 mm, No. 2	1,130 x 650 x 860 mm



- · working height 860 mm
- bench top 1.130 x 650 mm
- content:
  - 3 drawers M
  - 1 cabinet compartment
  - 2 support bases





article no.	EAN	description	product dimensions
	4006885		
8062000	806207	1 Workbench 1.130 mm, No. 3	1,130 x 650 x 860 mm



- working height 860 mm
- bench top 1.130 x 650 mm
- content:
- 2 drawers S
- 2 drawers M
- 1 drawer L
- 1 cabinet compartment





article no.	EAN	description	product dimensions
	4006885		
8063000	806306	1 Workbench 1.130 mm, No. 4	1,130 x 650 x 860 mm



- · version: with seating
- working height 860 mm
- bench top 1.130 x 650 mm
- content: 4 drawers M





article no.	EAN	description	product dimensions
	4006885		
8064000	806405	1 Workbench 1.130 mm, No. 5	1,130 x 650 x 860 mm



- · version: with seating
- working height 860 mm
- bench top 1.130 x 650 mm
- content:
  - 1 drawer M
  - 1 cabinet compartment





article n	o. EAN	description	product dimensions
	4006885		
8065000	806504	1 Workbench 1.130 mm, No. 6	1,130 x 650 x 860 mm



- working height 860 mm
- bench top 1.130 x 650 mm
- · content:
  - 2 drawers S
  - 1 drawer M
  - 2 cabinet compartments





article no.	EAN	description	product dimensions
	4006885		
8066000	806603	1 Workbench 1.130 mm, No. 7	1,130 x 650 x 860 mm



- working height 860 mm
- bench top 1.130 x 650 mm
- content:
- 2 drawers S
- 4 drawers M
- 1 cabinet compartment





article no.	EAN	description	product dimensions
	4006885		
8067000	806702	1 Workbench 1.130 mm, No. 8	1,130 x 650 x 860 mm



- working height 860 mm
- bench top 1.130 x 650 mm
- content:6 drawers M2 support bases





article no.	EAN	description	product dimensions
	4006885		
8068000	806801	1 Workbench 1.130 mm, No. 9	1,130 x 650 x 860 mm



- working height 860 mm
- bench top 1.130 x 650 mm
- content: 8 drawers M





	_		_	
	article no.	EAN	description	product dimensions
		4006885		
i	8069000	806900	1 Workbanch 1 130 mm, No. 10	1 130 v 650 v 860 mm



- working height 860 mm
- bench top 1.130 x 650 mm
- content:4 drawers M2 drawers L





article no.	EAN	description	product dimensions
	4006885		
8070000	807006	1 Workbench 1.130 mm, No. 11	1,130 x 650 x 860 mm



- working height 860 mm
- bench top 1.130 x 650 mm
- content:
  - 5 drawers M
  - 1 cabinet compartment





	article no.	EAN	description	product dimensions
		4006885		
Ī	8071000	807105	1 Workbench 1.130 mm, No. 12	1,130 x 650 x 860 mm



- working height 860 mm
- bench top 1.610 x 650 mm
- content:6 drawers S9 drawers M





article no.	EAN	description	product dimensions
	4006885		
8075000	807501	1 Workbench 1.610 mm, No. 1	1,610 x 650 x 860 mm



- working height 860 mm
- bench top 1.610 x 650 mm
- content: 8 drawers M 2 drawers L





article no.	EAN	description	product dimensions
	4006885		
8076000	807600	1 Workbench 1.610 mm, No. 2	1,610 x 650 x 860 mm



- working height 860 mm
- bench top 1.610 x 650 mm
- content:
  - 5 drawers M
  - 2 drawers L
  - 1 cabinet compartment





article r	o. EAN	description	product dimensions
	4006885		
807700	807709	1 Workbench 1.610 mm, No. 3	1,610 x 650 x 860 mm

# 2.3 Workshop System



- · version: with seating
- working height 860 mm
- bench top 1.610 x 650 mm
- content:
  - 4 drawers S
  - 2 drawers M
  - 2 drawers L





article no.	EAN	description	product dimensions
	4006885		
8078000	807808	1 Workbench 1.610 mm, No. 4	1,610 x 650 x 860 mm



- working height 860 mm
- bench top 1.610 x 650 mm
- content:6 drawers M2 cabinet compartments





	article no.	EAN	description	product dimensions
		4006885		
Ī	8079000	807907	1 Workbench 1.610 mm, No. 5	1,610 x 650 x 860 mm



- working height 860 mm
- bench top 1.610 x 650 mm
- content:3 drawers M

3 drawers M 3 cabinet compartments





article no.	EAN 4006885	description	product dimensions
8080000	808003	1 Workbench 1.610 mm, No. 6	1,610 x 650 x 860 mm

# 2.3 Workshop System

## **Pegboard and cabinet system**





- for storing tools, paints, materials etc.
- extra deep, spacious interior
- doors made from high quality plastic, lockable
- made of high-quality materials for excellent stability
- max. loading 50 kg
- 120 l volume
- including: MDF shelf wall mounting material
- · packaging: box
- weight: 20 kg







article no.	EAN	description	product dimensions
	4006885		
6073000	607309	1 wall unit	985 x 500 x 300 mm





- practical and convenient storage of tools on the wall always ready to hand
- attachment of tools via various system hooks
- version: hole pattern, 9 mm (square), grid dimensions 38 x 38 mm
- material: made from steel and aluminium elements
- max. loading 45 kg
- including: wall mounting material
- packaging: box
- weight: 5 kg
- separate accessories: 6091000, 6092000, 6093000, 6094000, 6099000, 6800000, 6801000, 6802000, 6803000, 6804000





# 2.3 Workshop System





compact, space-saving solution: 3 perforated wall panels on a base panel

10



- attachment of tools via various system hookswith steel shelf
- doors: loadable to max. 5 kg, magnetic closure
- version: hole pattern, 9 mm (square), grid dimensions 38 x 38 mm
- material: made from steel and aluminium elements
- max. loading 60 kg
- 80 l volume
- including:

10 Hooks for pegboards, each 3 parts Art. No. 6091000, 6092000, 6093000 + 1 part Art. No. 6094000 wall mounting material

- packaging: box
- weight: 12.5 kg
- separate accessories: 6091000, 6092000, 6093000, 6094000, 6099000, 6800000, 6801000, 6802000, 6803000, 6804000

article no.	EAN	description	product dimensions
	4006885		
6086000	608603	1 pegboard cabinet	960 x 500 x 215 mm





- for storing spanners
- · packaging: plastic bag on card
- suitable for 6085000, 6086000





article no.	EAN	description
	4006885	
6800000	680005	1 spanner holder

# **CLAMPING TABLES AND WORKBENCHES**

# 2.3 Workshop System





- for storing screwdrivers
- packaging: plastic bag on card suitable for 6085000, 6086000





article no.	EAN	description
	4006885	
6801000	680104	1 screwdriver holder





- · for storing drills
- packaging: plastic bag on card
- suitable for 6085000, 6086000

		$\overline{}$	_
_		•	
	м		
		w	
	_		



article no.	EAN	description
	4006885	
6804000	680401	1 drill holder





- packaging: plastic bag on cardsuitable for 6085000, 6086000





article no.	EAN	description	product dimensions
	4006885		
6802000	680203	1 pegboard tray	377 mm

# 2.3 Workshop System





- bracket for hanging various tools
- packaging: plastic bag on cardsuitable for 6085000, 6086000





article no.	EAN	description	product dimensions
	4006885		
6803000	680302	1 pegboard bracket	377 mm





- max. loading 2 kg
- packaging: plastic bag on card
- suitable for 6085000, 6086000





article no.	EAN	description	length
	4006885		
6091000	609105	5 pegboard single hooks	30 mm
6093000	609303	5 pegboard single hooks	50 mm
6099000	609907	10 pegboard single hooks	60 mm





- max. loading 2 kg
- packaging: plastic bag on card
- suitable for 6085000, 6086000





article no.	EAN	description	product dimensions
	4006885		
6092000	609204	5 begboard loop hooks	35 x 35 mm

# CLAMPING TABLES AND WORKBENCHES

# 2.3 Workshop System





- max. loading 2 kgpackaging: plastic bag on cardsuitable for 6085000, 6086000





article no.	EAN	description	product dimensions
	4006885		
6094000	609402	3 pegboard double hooks	35 x 60 mm



#### The allrounder - hand truck and wheelbarrow in one

### 1 TS 1000 - transport system



convertible from its hand truck function into a wheelbarrow with a flick of the wrist



can be folded for space-saving storage



nand truck function



wheelbarrow function



can be stored in a compact manner



#### function hand truck

- various handle positions enable optimal tilting and shipping operations
- handles with protective hoops
- high resting surface; ideal for high objects / top-heavy loads

#### function wheelbarrow

- easy to load due to low loading height
- the simple exchange of various containers through the system outclasses wheelbarrow
- high resting surface; ideal for high objects / top-heavy loads
- convertible from its hand truck function into a wheelbarrow with a flick of the wrist
- round transverse rods and rear panel for securing round objects in a tight position
- with the shovel lowered ideal for transporting longer objects









- pneumatic tyres for easy and comfortable transporting
- suitable for being used on steps: adjustable tilting angle for retaining the load in an optimal position in all situations
- tilt-resistant shipment even of heavy loads
- ideal for heavy garden furniture, firewood, etc.
- packaging: box

#### Technical data

max. load hand truck function: 150 kg max. load wheelbarrow function: 200 kg

dimensions mounted: 610 x 1,260 x 550 mm dimensions folded: 610 x 800 x 520 mm

weight: 15 kg

article no.	EAN 4006885	description
5520000	552005	1 TS 1000 - transport system

### 3

### 3.1 Hand Trucks

The removal helper - for heavy loads

### 1 TS 1500 - transport system









folding mechanism and can be stored effortlessly







- extendible handlebar with central locking system
- easy, comfortable transport thanks to large foam wheels, each with 2 integrated ball bearings
- rounded crossbars and rear panel for the safe transport of round items
- packaging: sleeve

#### **Technical data**

version: base plate load-bearing area 590 x 370 mm

max. heigth: 1,240 mm max. load hand truck function: 200 kg

dimensions mounted: 660 x 1,240 mm dimensions folded: 600 x 990 x 110 mm

weight: 10.4 kg

article no.	EAN 4006885	description
5525000	552500	1 TS 1500 - transport system

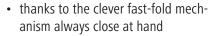
The comfortable way to transport loads.

### 1 TS 850 - transport system









- retractable handlebar with central lock button for convenient use
- easy tilting with the sturdy transverse rod
- rounded pivot bar ideal for transporting round objects
- rounded handle bar for the comfortable handling of even bulky items





- · highly versatile, thanks to the smart 3-point fixings with many fitting options
- the height of 110 cm allows easy handling and transportation
- large profile wheels suitable for use on steps and outside
- packaging: sleeve

#### **Technical data**

max. heigth: 1,100 mm max. load hand truck function: 100 kg

dimensions mounted: 540 x 1,110 x 470 mm dimensions folded: 500 x 820 x 77 mm

weight: 5.6 kg

article no.	EAN	description
	4006885	
5501000	550100	1 TS 850 - transport system

The mobile

### 1 TS 600 - transport system









- rounded handle bar for the comfortable handling of even bulky items
- highly versatile, thanks to the smart 2-point fixings with many fitting options
- very easy to handle, due to a low weight of only 3.9 kg
- packaging: sleeve

#### **Technical data**

max. heigth: 1,050 mm max. load hand truck function: 70 kg

dimensions mounted: 430 x 1,050 x 445 mm dimensions folded: 430 x 730 x 60 mm

weight: 3.9 kg

article no.	EAN	description
	4006885	
5505000	550506	1 TS 600 - transport system

The "small but tough" hand truck

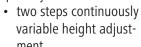
### 1 TS 300 - transport system

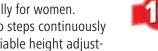






Multiple foldable transport system! Easy to use - compact, requires almost no space in the trunk. The low weight makes it the perfect companion for shopping especially for women.





- variable height adjust-
- wheels and plate open with a single grip, due to the special folding mechanism
- 4 point plastic rear panel
- · very compact, only 60 mm flat when folded, therefore, always ready to use out of the boot or other compartments
- packaging: sleeve

#### **Technical data**

max. heigth: 910 mm max. load hand truck function: 30 kg

340 x 910 x 370 mm dimensions mounted: dimensions folded: 340 x 510 x 60 mm

weight: 3 kg

article no.	EAN	description
	4006885	
5530000	553002	1 TS 300 - transport system










# **CLAMPING TOOLS**



# 4.1 One-hand clamps

### **EHZ PRO 100 One-hand clamps**

#### The powerful for professional work



effortless conversion to the spreading







most simple handling and secure fastening due to ergonomic grip with skid-resistant zone

- quick, safe and convenient clamping with just one hand
- robust and powerful clamping pressure up to 120 kg
- most simple handling and secure fastening due to ergonomic grip with skid-resistant zone
- for professionals: effortless conversion to the spreading function by pushing a button
- even distribution of the clamping force and gentle to the workpiece thanks to large clamping areas and extreme 100 mm clearance
- high-quality rail that ensures high, long lasting clamping force
- very easy release of the clamping pressure due to optimum leverage
- cross groove for safely clamping round objects
- adjustable spacers protect the workpiece and serve as support
- · packaging: with hang tag
- separate accessories: 3037000, 3038000







article no.	EAN	description	depth	clamping width	expanding range
	4006885				
3030000	303003	1 EHZ PRO 100-150 - one-hand clamp	100 mm	150 mm	210 - 410 mm
3031000	303102	1 EHZ PRO 100-300 - one-hand clamp	100 mm	300 mm	210 - 560 mm
3032000	303201	1 EHZ PRO 100-450 - one-hand clamp	100 mm	450 mm	210 - 710 mm
3033000	303300	1 EHZ PRO 100-700 - one-hand clamp	100 mm	700 mm	210 - 960 mm
3034000	303409	1 EHZ PRO 100-915 - one-hand clamp	100 mm	915 mm	210 - 1,175 mm

# 4.1 One-hand clamps

### **EHZ PRO 65 One-hand clamps**





quick, safe and convenient clamping - with just one hand



for professionals: effortless conversion to the spreading function by pushing a button

### The powerful for professional work

- quick, safe and convenient clamping with just one hand
- robust and powerful clamping pressure up to 90 kg
- most simple handling and secure fastening due to ergonomic grip with skid-resistant zone
- for professionals: effortless conversion to the spreading function by pushing a button
- even distribution of the clamping force and gentle to the workpiece thanks to large clamping areas and 65 mm throat clearance
- high-quality rail that ensures high, long lasting clamping force
- very easy release of the clamping pressure due to optimum leverage
- cross groove for safely clamping round objects
- packaging: with hang tag
- separate accessories: 3037000
- suitable for 6900000

article no.	EAN	description	depth	clamping width	expanding range
	4006885				
3456000	345607	1 EHZ 65-150 - one-hand clamp	65 mm	150 mm	160 - 320 mm
3457000	345706	1 EHZ 65-300 - one-hand clamp	65 mm	300 mm	160 - 470 mm

# **EHZ Miniature one-hand clamps**











#### The one-hand clamp's little brother

The miniature one-hand clamp possesses all of the technical advantages of its larger counterpart.

- for the quick and precise clamping of small work pieces, e.g. for model-making
- packaging: with hang tag

article no.	EAN	description	depth	clamping width	expanding range
	4006885				
3455100	345515	2 EHZ 40-110 - miniature one-hand clamps	40 mm	110 mm	100 - 210 mm

# 4.1 One-hand clamps

### **EHZ Easy One-hand clamps**

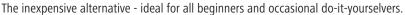






effortless conversion to the spreading function

#### One-handed - inexpensive - simply ingenious



- most simple handling, with the basic functions of clamping and releasing
- up to 90 kg clamping force
- due to an optimized ergonomic grip, the clamp is always comfortably positioned in the hand
- effortless conversion to the spreading function
- tempered steel and glass fibre reinforced plastic
- packaging: with hang tag
- separate accessories: 3037000, 3038000

article no.	EAN	description	depth	clamping width	expanding range
	4006885				
3020000	302006	1 EHZ Easy 75-150 - one-hand clamp	75 mm	150 mm	180 - 390 mm
3021000	302105	1 EHZ Easy 75-300 - one-hand clamp	75 mm	300 mm	180 - 540 mm
3023000	302303	1 EHZ Easy 75-500 - one-hand clamp	75 mm	500 mm	180 - 740 mm





- for combining two one-hand clamps (PRO or Easy)
- enables spans up to 200 cm (with 2 PRO 100-915 one-hand clamps + adapter)
- ideal for gluing furniture or attaching large components
- packaging: fixed on card
- suitable for 3020000, 3021000, 3023000, 3030000, 3031000, 3032000, 3033000, 3034000

article no.	EAN	description
	4006885	
3038000	303805	1 Connector PRO/Easy - one hand clamp adapter





## 4.3 Screw clamps

### **SZ Screw clamps**

The classic tool in a new functional design



particularly good for gluing - the new design of the clamping arm allows the tool to be laid flat on the upper part of the arm, as well as on its back when rotated through 90° - yet another innovation







handle ergonomically formed with non-slip inserts, for optimal power transfer







Ergonomic, with innovative features, for a variety of applications - as relevant now as ever.

- handle ergonomically formed with non-slip inserts, for optimal power transfer
- optimal transfer of power via a galvanised spindle with trapezoidal thread
- particularly good for gluing the new design of the clamping arm allows the tool to be laid flat on the upper part of the arm, as well as on its back when rotated through  $90^{\circ}$  yet another innovation
- will not slip or come undone grooved edges will ensure a secure grip
- the high-quality galvanised cavity-profile clamp arm will not bend, even when working at large spans
- packaging: with hang tag
- separate accessories: 3037000

article no.	EAN	description	depth	clamping width
	4006885			
3610000	361003	1 SZ 80-150 - screw clamp	80 mm	150 mm
3611000	361102	1 SZ 80-300 - screw clamp	80 mm	300 mm
3612000	361201	1 SZ 80-450 - screw clamp	80 mm	450 mm
3620000	362000	1 SZ 120-300 - screw clamp	120 mm	300 mm
3621000	362109	1 SZ 120-450 - screw clamp	120 mm	450 mm
3622000	362208	1 SZ 120-700 - screw clamp	120 mm	700 mm
3623000	362307	1 SZ 120-1000 - screw clamp	120 mm	1,000 mm